Its even higher for children with one in five (21%) growing up facing hunger and hardship.

Thats the equivalent of **6 children** in every class.

Not having enough money for the essentials is strongly associated with rented housing and homelessness.

34% of people living in socially rented homes face hunger and hardship.

That's 3.6 million people.

Structural inequalities increase the likelihood of hunger and poverty.

One in four people (28%) living in a Black family face hunger and hardship, thats more than twice the rate for people in White families. That represents 660,000 people in Black families facing hunger and hardship.

That's enough people to fill the whole of wembley stadium more than 7 times over.

Structural inequalities increase the likelihood of facing hunger and poverty.

More than a quarter (27%) of people who are LGBTQ+ experience hunger and poverty, compared to 13% people who are heterosexual.

That's **4 times as many people** as live in Margate, Kettering or Sale.

Disabled people and people with poor health are **far more likely** to need to turn to a food bank for support.

More than a quarter of disabled people (26%) experience hunger and poverty, nearly three times higher than the rate amongst non-disabled people (10%).

That's **4.16 million people**, over a million more people than live in Wales.

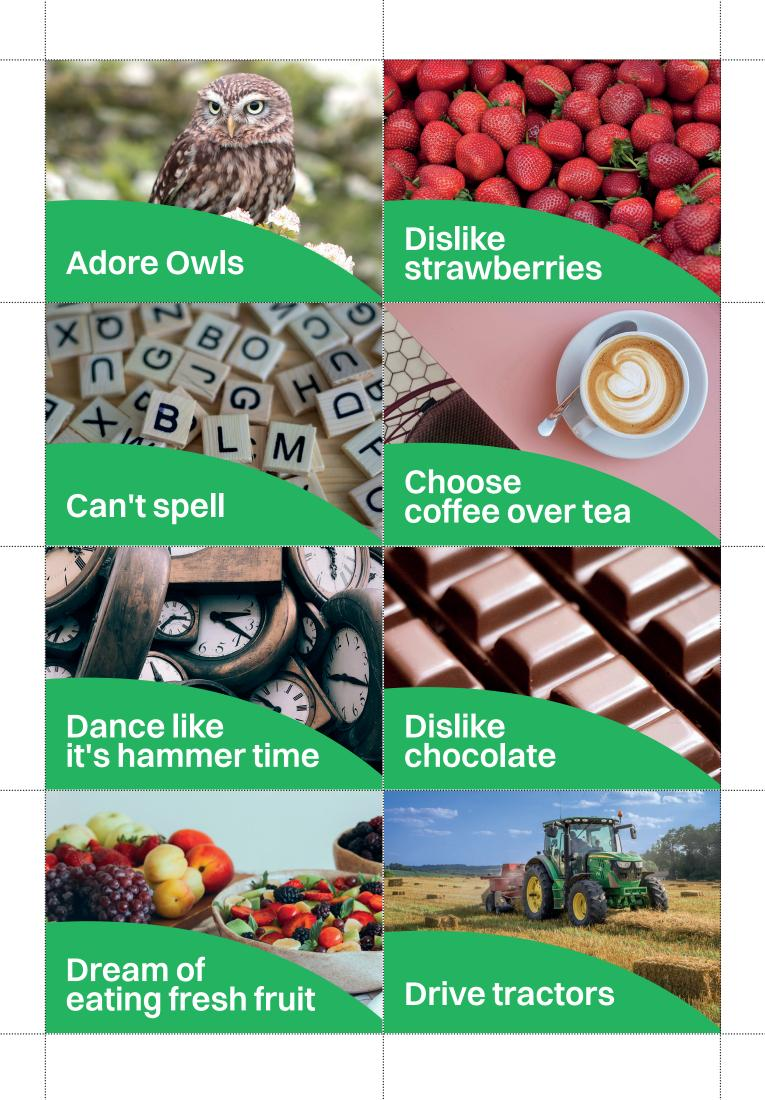
Nearly a quarter (23%) of unpaid carers experience hunger and poverty, compared to 12% of non-carers.

That's the equivalent of **1.3 million people** or every single person who is employed full time by NHS England.

Working-age adults, particularly people out-of-work or living alone are **over-represented** at food banks.

Almost half (45%) of people referred to food banks are working age adults living alone.

Families with children are more likely to face hunger and hardship.



Its even higher for children with one in five (21%) growing up facing hunger and hardship.

Thats the equivalent of **6 children** in every class.

Not having enough money for the essentials is strongly associated with rented housing and homelessness.

34% of people living in socially rented homes face hunger and hardship.

That's 3.6 million people.

Structural inequalities increase the likelihood of hunger and poverty.

One in four people (28%) living in a Black family face hunger and hardship, thats more than twice the rate for people in White families. That represents 660,000 people in Black families facing hunger and hardship.

That's enough people to fill the whole of wembley stadium more than 7 times over.

Structural inequalities increase the likelihood of facing hunger and poverty.

More than a quarter (27%) of people who are LGBTQ+ experience hunger and poverty, compared to 13% people who are heterosexual.

That's **4 times as many people** as live in Margate, Kettering or Sale.

Disabled people and people with poor health are **far more likely** to need to turn to a food bank for support.

More than a quarter of disabled people (26%) experience hunger and poverty, nearly three times higher than the rate amongst non-disabled people (10%).

That's **4.16 million people**, over a million more people than live in Wales.

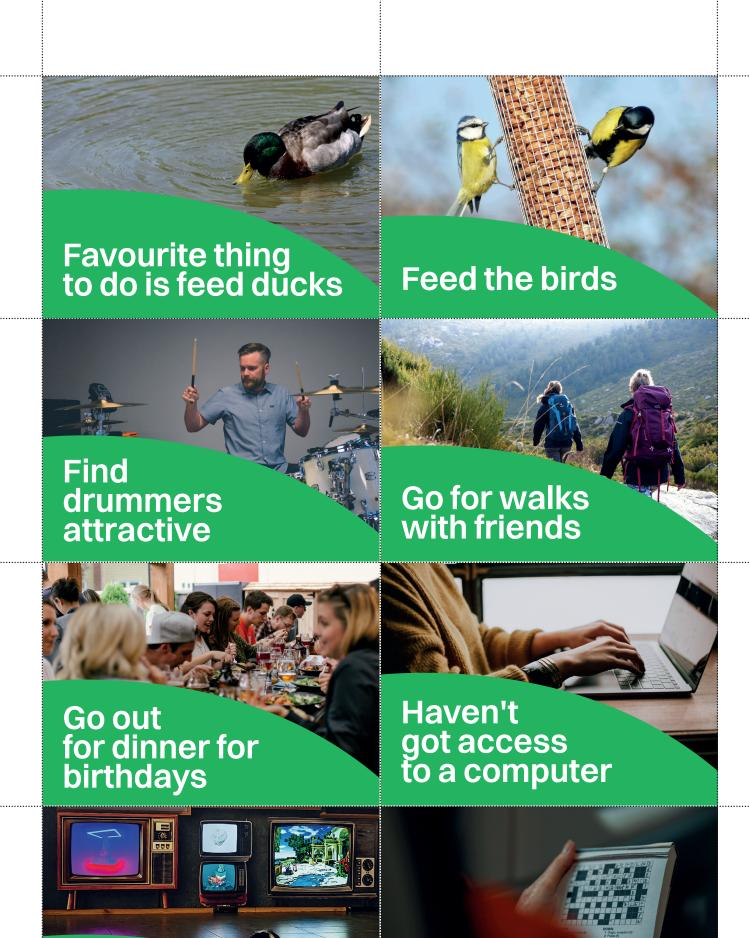
Nearly a quarter (23%) of unpaid carers experience hunger and poverty, compared to 12% of non-carers.

That's the equivalent of **1.3 million people** or every single person who is employed full time by NHS England.

Working-age adults, particularly people out-of-work or living alone are **over-represented** at food banks.

Almost half (45%) of people referred to food banks are working age adults living alone.

Families with children are more likely to face hunger and hardship.



Love

crosswords

Like to

watch cartoons

Its even higher for children with one in five (21%) growing up facing hunger and hardship.

Thats the equivalent of **6 children** in every class.

Not having enough money for the essentials is strongly associated with rented housing and homelessness.

34% of people living in socially rented homes face hunger and hardship.

That's 3.6 million people.

Structural inequalities increase the likelihood of hunger and poverty.

One in four people (28%) living in a Black family face hunger and hardship, thats more than twice the rate for people in White families. That represents 660,000 people in Black families facing hunger and hardship.

That's enough people to fill the whole of wembley stadium more than 7 times over.

Structural inequalities increase the likelihood of facing hunger and poverty.

More than a quarter (27%) of people who are LGBTQ+ experience hunger and poverty, compared to 13% people who are heterosexual.

That's **4 times as many people** as live in Margate, Kettering or Sale.

Disabled people and people with poor health are **far more likely** to need to turn to a food bank for support.

More than a quarter of disabled people (26%) experience hunger and poverty, nearly three times higher than the rate amongst non-disabled people (10%).

That's **4.16 million people**, over a million more people than live in Wales.


Nearly a quarter (23%) of unpaid carers experience hunger and poverty, compared to 12% of non-carers.

That's the equivalent of **1.3 million people** or every single person who is employed full time by NHS England.

Working-age adults, particularly people out-of-work or living alone are **over-represented** at food banks.

Almost half (45%) of people referred to food banks are working age adults living alone.

Families with children are more likely to face hunger and hardship.



Its even higher for children with one in five (21%) growing up facing hunger and hardship.

Thats the equivalent of **6 children** in every class.

Not having enough money for the essentials is strongly associated with rented housing and homelessness.

34% of people living in socially rented homes face hunger and hardship.

That's 3.6 million people.

Structural inequalities increase the likelihood of hunger and poverty.

One in four people (28%) living in a Black family face hunger and hardship, thats more than twice the rate for people in White families. That represents 660,000 people in Black families facing hunger and hardship.

That's enough people to fill the whole of wembley stadium more than 7 times over.

Structural inequalities increase the likelihood of facing hunger and poverty.

More than a quarter (27%) of people who are LGBTQ+ experience hunger and poverty, compared to 13% people who are heterosexual.

That's **4 times as many people** as live in Margate, Kettering or Sale.

Disabled people and people with poor health are **far more likely** to need to turn to a food bank for support.

More than a quarter of disabled people (26%) experience hunger and poverty, nearly three times higher than the rate amongst non-disabled people (10%).

That's **4.16 million people**, over a million more people than live in Wales.

Nearly a quarter (23%) of unpaid carers experience hunger and poverty, compared to 12% of non-carers.

That's the equivalent of **1.3 million people** or every single person who is employed full time by NHS England.

Working-age adults, particularly people out-of-work or living alone are **over-represented** at food banks.

Almost half (45%) of people referred to food banks are working age adults living alone.

Families with children are more likely to face hunger and hardship.

